

Tea-for-Two®

66" x 36" drop-in/undermount bath **K-855**

Features

- Spacious design accommodates up to two bathers.
- Safeguard® slip-resistant surface on bath floor.

Material

KOHLER® enameled cast iron.

Installation

- Reversible drain.
- Undermount.
- Drop-in or undermount.
- Requires K-23856 cable pop-up bath drain and K-23857 bath drain trim (sold separately).

Required Products/Accessories

K-23856 1-1/2" cable pop-up bath drain

or

K-23857 Bath drain trim

Recommended Products/Accessories

K-587 Under-Mount Installation Kit K-23726 Drain treatment K-23725 Cast iron cleaner

Codes/Standards

ASME A112.19.1/CSA B45.2 ASTM F462

KOHLER® Enameled Cast Iron Bath and Shower Base Lifetime Limited Warranty

See website for detailed warranty information.

Available Colors/Finishes

Color tiles intended for reference only.

Color	Code	Description
	0	White
	96	Biscuit
	NY	Dune
	95	Ice™ Grey
	G9	Sandbar
	33	Mexican Sand™
	K4	Cashmere
	58	Thunder™ Grey
	7	Black Black™
	GRL	Grey Lavender
1.17	DGB	Indigo Blue
	PLM	Black Plum

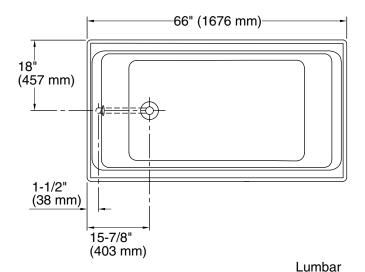


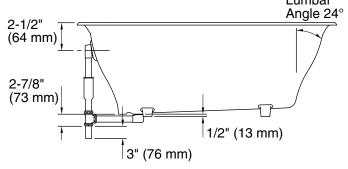


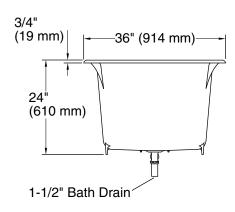
Tea-for-Two®

66" x 36" drop-in/undermount bath **K-855**

No change in measurements if connected with drain illustrated. (K-7147-AF)







Technical Information

All product dimensions are nominal.

Installation: Drop-in, Under-mount

Drain location: End

Basin area, bottom: 45" x 25" (1143 mm x 635 mm) Basin area, top: 58" x 29" (1473 mm x 737 mm)

Weight: 440 lbs (199.6 kg)

Minimum floor load: 81 lbs/ft² (395.5 kg/m²)

Water depth: 19-1/2" (495 mm)

Water capacity: 105 gal (397.5 L)

Cutout: Drop-in, 64-1/2" x 34-1/2" (1638 mm x

876 mm)

Template: Under-mount, K-587, required, not

included

Minimum flat for 1-13/16" (46 mm)

door:

Notes

Measure your actual product for rough-in details.

Install this product according to the installation instructions.

The hot water supply should be 70% of the capacity of the bath or greater. Installations will

Kit is required for under-mount installations

(sold separately).

